



FY2021 Defense Budget Request: An Overview

February 20, 2020

The FY2021 President's budget request includes \$753.5 billion in budget authority for national defense. National defense is one of 20 major functions used by the Office of Management and Budget (OMB) to aggregate budget data—and the largest in terms of discretionary spending. The national defense budget function (identified by the numerical notation 050) comprises three subfunctions: Department of Defense (DOD)–Military (051); atomic energy defense activities primarily of the Department of Energy (053); and other defense-related activities (054), such as FBI counterintelligence activities.

National Defense (050) Budget Function

The \$753.5 billion national defense request includes \$740.5 billion in discretionary budget authority and \$13.0 billion in mandatory budget authority, according to OMB. The request is \$3.7 billion (0.5%) less than the FY2020-enacted amount of \$757.2 billion. Adjusting for inflation, the FY2021 request is \$738.8 billion in constant FY2020 dollars, \$18.4 billion (-2.4%) less than the enacted FY2020 amount, according to a CRS analysis of OMB data.

The \$740.5 billion requested for national defense discretionary funding includes

- \$705.4 billion for DOD (95.3% of the total),
- \$26.0 billion for atomic energy activities (3.5%), and
- \$9.1 billion for other defense-related activities (1.2%).

See Figure 1.

Congressional Research Service https://crsreports.congress.gov IN11224

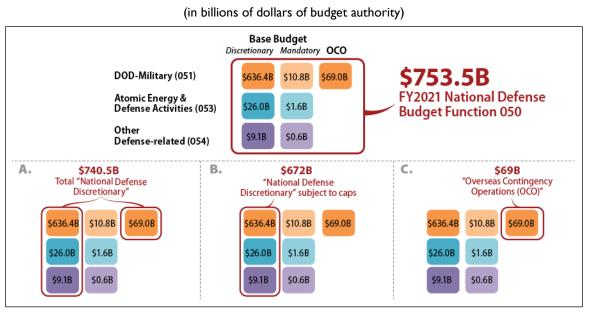


Figure 1. FY2021 National Defense (050) Budget Request

Source: OMB, Tables 24-1 and S-7.

Notes: Totals may not sum due to rounding.

Historical Perspectives

Since September 11, 2001, outlays for national defense discretionary programs, in nominal dollars (not adjusted for inflation), increased 130.3% to an estimated \$704.8 billion in FY2020, according to data from OMB and the Congressional Budget Office (CBO). Over the same period, outlays for nondefense discretionary programs increased 104.3% to an estimated \$700.9 billion in FY2020; meanwhile, outlays for mandatory programs (e.g., Social Security, Medicare, and Medicaid) increased 183.8% to an estimated \$2.9 trillion in FY2020. Over the next decade, CBO projects mandatory spending and net interest payments on the national debt will increase faster than defense and nondefense discretionary spending. See Figure 2.

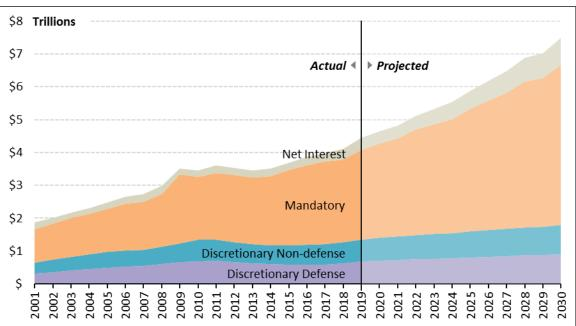


Figure 2. Outlays by Budget Enforcement Category, FY2001-FY2030 (Projected)

(in trillions of dollars)

Source: OMB, Table 8.1; and CBO, 10-Year Budget Projections, Tables 1-1 and 1-4. **Notes:** Figures from FY2001 through FY2019 from OMB; projections from FY2020 through FY2030 from CBO.

Over the past half a century, discretionary defense outlays decreased as a share of total federal outlays (from 49.3% in FY1962 to an estimated 15.2% in FY2020) and Gross Domestic Product (from 9.0% in FY1962 to an estimated 3.2% in FY2020), according to OMB and CBO. See **Figure 3**.

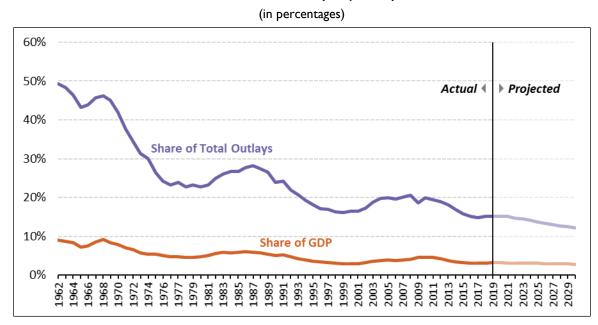


Figure 3. Defense Outlays as a Share of Total Outlays and Gross Domestic Product (GDP), FY1962-FY2030 (Projected)

Aligned with Budget Cap

The request conforms to the FY2021 discretionary defense spending limit (or *cap*) established by the Bipartisan Budget Act of 2019 (BBA 2019; P.L. 116-37). BBA 2019 raised the discretionary defense spending limit set by the Budget Control Act of 2011 (BCA; P.L. 112-25) to \$671.5 billion for FY2021. BBA 2019 specified a nonbinding target of \$69 billion in FY2021 for defense funding designated for *Overseas Contingency Operations (OCO)*, which is effectively exempt from the caps. See **Table 1**.

			(in bi	illions of d	ollars)					
National Defense (050)	2012	2013	2014	2015	2016	2017	2018	2019	2020	2021
Budget Control Act of 2011	555	546	556	566	577	590	603	616	630	644
BCA after automatic revision	555	492	501	511	522	535	548	561	575	589
American Taxpayer Relief Act of 2012	555	518	497	511	522	535	548	561	575	589
Bipartisan Budget Act of 2013	555	518	520	521	523	536	549	562	576	590
Bipartisan Budget Act of 2015	555	518	520	521	548	551	549	562	576	590
Bipartisan Budget Act of 2018	555	518	520	521	548	551	629	647	576	590

Table 1. BCA Limits on National Defense (050) Discretionary Base Budget Authority

Source: Figure I and OMB Table 10.1. Notes: See Figure I.

National Defense (050)	2012	2013	2014	2015	2016	2017	2018	2019	2020	2021
Bipartisan Budget Act of 2019	555	518	520	521	548	551	629	647	667	672

Source: CRS Report R44039, The Defense Budget and the Budget Control Act: Frequently Asked Questions. **Notes:** This table is an abridged version of one that originally appeared in CRS Report R44874, The Budget Control Act: Frequently Asked Questions.

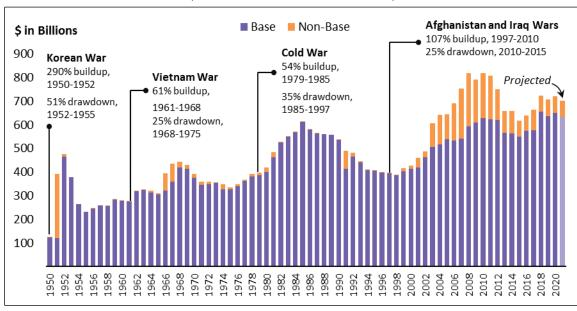
DOD-Military (051) Budget Subfunction

The \$705.4 billion in discretionary funding requested for DOD includes \$636.4 billion for the *base* budget (i.e., the portion of the budget generally used to man, train, and equip the force) and \$69 billion in funding designated for OCO. The \$69 billion in OCO funding includes

- \$20.5 billion for *direct war requirements* (i.e., combat or combat support costs not expected to continue after the end of combat operations at major contingency locations);
- \$32.5 billion for *enduring requirements* (i.e., enduring costs in theater and the continental United States [CONUS] expected to remain after the end of combat operations); and
- \$16 billion for base requirements (i.e., funding for base budget requirements).

Figure 4 depicts historical DOD funding by base and non-base budget funding.

Figure 4. DOD Budget Authority: A Historical Perspective, FY1950-FY2021 (Projected)



(in billions of constant FY2020 dollars)

Source: See Figure 1 and CRS Report R44519, Overseas Contingency Operations Funding: Background and Status.

Table 2 compares FY2020-enacted and FY2021-requested funding by DOD appropriation title.

Appropriation Title	FY2020 (Enacted)	FY2021 (Request)	\$ Change	% Change
Military Personnel	154.7	163.5	8.8	5.7%
Operation and Maintenance	289.6	288.9	-0.7	-0.2%
Procurement	143.8	136.9	-6.9	-4.8%
Research, Development, Test and Evaluation	104.5	106.6	2.1	2.0%
Revolving and Management Funds	1.8	1.4	-0.4	-24.7%
Subtotal, Defense Bill	694.4	697.2	2.8	0.4%
Military Construction	16.7	6.8	-9.9	-59.3%
Family Housing	1.5	1.4	-0.1	-7.8%
Subtotal, Military Construction-VA Bill	18.2	8.2	-10.0	-55.1%
Total	712.6	705.4	-7.2	-1.0%

Table 2. DOD Budget Authority by Appropriation Title, FY2020-FY2021 (in billions of dollars)

Source: DOD, FY2021 Defense Budget Overview, p. A-1.

Notes: Totals may not sum due to rounding.

Author Information

Brendan W. McGarry Analyst in U.S. Defense Budget

Disclaimer

This document was prepared by the Congressional Research Service (CRS). CRS serves as nonpartisan shared staff to congressional committees and Members of Congress. It operates solely at the behest of and under the direction of Congress. Information in a CRS Report should not be relied upon for purposes other than public understanding of information that has been provided by CRS to Members of Congress in connection with CRS's institutional role. CRS Reports, as a work of the United States Government, are not subject to copyright protection in the United States. Any CRS Report may be reproduced and distributed in its entirety without permission from CRS. However, as a CRS Report may include copyrighted images or material from a third party, you may need to obtain the permission of the copyright holder if you wish to copy or otherwise use copyrighted material.